

# JFE Group CSR REPORT 2019

#### **CONTENTS**

- 01 Scope of Report
- 02 Organizational Profile

#### **JFE Group**

- 03 Status of ISO 14001 Certification / JFE Group's Environmental Accounting
- 04 CO<sub>2</sub> Emissions of the JFE Group
- 05 JFE Group Recycling Businesses
- 06 JFE Group's Recycling Business List

#### JFE Steel

- 07 Material Flow
- 09 Input Materials / Output Products
- 10 Recycled Resources / CO<sub>2</sub> Emissions and Energy Consumption
- 12 Disposed Substances

#### JFE Engineering

- 22 Input Materials / Output Products
- 23 CO<sub>2</sub> Emissions and Energy Consumption
- 24 Technologies to Reduce Environmental Load / Disposed Substances / Management of Chemical Substances
- 27 Waste Disposal in Each Section and Works

#### JFE Shoji Trade

- 29 Electricity Consumption and CO<sub>2</sub> Emissions / Input Materials
- 30 Independent Assurance Statement
- 31 Comparison with Environmental Reporting Guidelines 2018 (Ministry of the Environment, Japan)

## **Environmental Data Book**

This book contains supplemental information and data relating to environmental measures for three JFE Group companies, as well as information and data relating to the JFE Group's recycling business.

Please read this book in conjunction with the "JFE Group CSR Report 2019" to gain a more comprehensive understanding of JFE's environmental initiatives.



#### **Scope of Report**

#### **Reporting Period**

FY2018 (April 1, 2018 to March 31, 2019)

#### **Organizations Covered**

- 1. JFE Holdings, Inc. and its operating companies:
  - JFE Steel Corporation
  - JFE Engineering Corporation
  - JFE Shoji Trade Corporation
- 2. The following items include data from "Major consolidated subsidiaries and equity-method affiliates included in the Scope of Reporting" listed below.

#### Environmental data aggregation scope

- Status of ISO 14001 certification
- CO<sub>2</sub> emissions
- Energy consumption (JFE Steel Group, JFE Engineering Group)
- SOx, NOx emissions (JFE Steel Group)
- Amount of industrial water received (JFE Steel Group)
- Water Consumption (JFE Engineering Group)
- COD (JFE Steel Group, JFE Engineering Group)
- Release or Transfer of PRTR-registered Substances (JFE Steel Group)
- VOC emissions (JFE Steel Group)

#### JFE Steel Group

JFE Steel Corporation and 30 consolidated subsidiaries (total: 31 companies)

#### 25 domestic companies

JFE MINERAL COMPANY, LTD., Mizushima Ferroalloy Co., Ltd., JFE Material Co., Ltd., CHIBA RIVERMENT AND CEMENT CORP., MIZUSHIMA RIVERMENT CORP., JFE PRECISION CORPORATION, JFE Plastic Resource Corporation, JFE Bars & Shapes Corporation, JFE Metal Products & Engineering Inc., JFE Galvanizing & Coating Co., Ltd., JFE Container Co., Ltd., JFE Welded Pipe Manufacturing Co., Ltd., JFE Steel Pipe Co., Ltd., Galvatex Corporation, JFE Pipe Fitting Mfg. Co., Ltd., JFE Techno-wire Corporation, JFE Kozai Corporation, JFE LOGISTICS CORPORATION, JFE Chemical Corporation, JFE LIFE CORPORATION, GECOSS CORPORATION, JFE ROCKFIBER CORPORATION, JFE KENZAI FENCE CO., LTD., J-Logitec Co., Ltd., K-PLASHEET CORPORATION 5 overseas companies

Nova Era Silicon, JFE Steel Galvanizing (Thailand) Ltd., Thai Coated Steel Sheet Co., Ltd., Philippine Sinter Corporation, PT. JFE STEEL GALVANIZING INDONESIA

#### JFE Engineering Group

JFE Engineering Corporation and 10 domestic consolidated subsidiaries (total: 11 companies)

J&T Recycling Corporation, JFE Environment Service Corporation, NORTHERN JAPAN MACHINERY

Corporation, Tohoku Dock Ironworks Corporation, JFE AQUA MACHINE AND SERVICE Corporation,

Fujikako, Inc., Asuka Soken Co., Ltd., JFE Pipeline Engineering Corporation, JFE Technos Corporation,

J Farm Corporation

#### JFE Shoji Trade Group

JFE Shoji Trade Corporation and the following 33 domestic and overseas consolidated subsidiaries (steel-processing companies) (total: 34 companies)

#### 19 domestic subsidiaries

JFE Shoji Electrical Steel Co., Ltd.\* JFE Shoji Coil Center Corporation, JFE Shoji Kohnan Steel Center Co., Ltd., JFE Shoji Tinplate Center Corporation, Aichi Kanzai Kogyo Corporation, Kyusyu-Tech Corporation, JFE Shoji Kohnan Steel Center Co., Ltd. Shin Nihon Kogyo Corporation, Taisei Kogyo Corporation, Toyo Kinzoku Corporation, Tochigi Shearing Corporation, Naigai Steel Corporation, Nagano Can Corporation, Niigata Steel Corporation, Nihon Jiseizai Kogyo Co., Ltd., Hokuriku Kogyo Corporation, Hokuriku Steel Co., Ltd., Mizushima Steel Corporation, Mizushima Metal Products Corporation

\*The data was collected as JFE Steel Group before FY2016.

#### 14 overseas subsidiaries

Dongguan JFE Shoji Steel Products Co., Ltd., Guangzhou JFE Shoji Steel Products Co., Ltd., Zhejiang JFE Shoji Steel Products Co., Ltd., JFE SHOJI STEEL PHILIPPINES, INC., CENTRAL METALS (THAILAND) LTD., STEEL ALLIANCCE SERVICE CENTER CO., LTD., JFE SHOJI STEEL VIETNAM CO., LTD., JFE SHOJI STEEL HAI PHONG CO., LTD., JFE SHOJI STEEL MALAYSIA SDN. BHD., PT. JFE SHOJI STEEL INDONESIA, JFE SHOJI STEEL INDIA PRIVATE LIMITED, VEST INC., JFE SHOJI STEEL DE MEXICO, S.A. DE C.V.

# **Organizational Profile**

#### JFE Steel

#### JFE Steel Corporation

- Head office: 2-2-3 Uchisaiwaicho, Chiyoda-ku, Tokyo 100-0011
- Phone: +81-3-3597-3111
- Net sales (consolidated): 2,830.6 billion yen
- Employees (consolidated): 44,975

#### **Main Works**



#### East Japan Works (Chiba District)

1 Kawasaki-cho, Chuo-ku, Chiba-shi, Chiba 260-0835 Phone: +81-43-262-2024 Fax: +81-43-262-2967

#### Main business

Production of hot rolled sheets and strips, cold rolled sheets and strips, stainless steel sheets and strips, coated sheets, UOE pipes, iron powders and solvents.



#### East Japan Works (Keihin District)

1-1 Ohgishima, Kawasaki-ku, Kawasaki-shi, Kanagawa 210-0868

Phone: +81-44-322-1111 (main) Fax: +81-44-322-1500

#### Main business

Production of plates, hot rolled sheets, cold rolled sheets, galvanized steel sheets, high-performance steel sheets, seamless steel pipes and welded steel pipes.



#### **Chita Works**

1-1 Kawasaki-cho, Handa-shi, Aichi 475-8611 Phone (for general): +81-569-24-2101 Fax: +81-569-24-2035

#### Main business

Production of machine structural steel pipes, automotive steel pipes, material pipes, general structural steel pipes and steel pipes for plumbing.



#### West Japan Works (Kurashiki District)

1 Mizushima Kawasaki-dori, Kurashiki-shi, Okayama 721-8511

Phone: +81-86-447-2020 (main)

+81-86-447-2102 (visitor center reception desk)

Fax : +81-86-447-2131

#### Main business

Production of hot rolled sheets, cold rolled sheets, coated sheets, electrical sheets, plates, sheet piles, H-shapes, rails, bars, wire rods and UOE pipes.



#### West Japan Works (Fukuyama District)

1 Kokan-cho, Fukuyama-shi, Hiroshima 721-8510 Phone: +81-84-945-3118 Fax: +81-84-945-3808

#### Main business

Production of hot rolled sheets, cold rolled sheets, coated sheets, electrical sheets, plates, sheet piles, H-shapes, rails, bars, wire rods and UOE pipes.



#### Sendai Works

1-6-1 Minato Miyagino-ku, Sendai-shi, Miyagi 983-0001 Phone: +81-22-258-5511 Fax: +81-22-258-5540

#### Main business

Production of bars (rounds and bars in coil), wire rods and other products.

#### JFE Engineering

#### JFE Engineering Corporation

- Tokyo head office: Marunouchi Trust Tower North 19F, 1-8-1 Marunouchi, Chiyoda-ku, Tokyo 100-0005
- Phone: +81-3-6212-0800 (main) Fax: +81-3-6212-0802
- Yokohama head office: 2-1, Suehiro-cho, Tsurumi-ku, Yokohama-shi, Kanagawa 230-8611
- Phone: +81-45-505-7435 (main) Fax: +81-45-505-8902 Phone: +81-45-505-8953 (PR)
- Net sales (consolidated): 485.8 billion yen
- Employees (consolidated): 9,569

#### Main Works



#### Tsurumi Engineering and Manufacturing Center

2-1 Suehiro-cho, Tsurumi-ku, Yokohama, Kanagawa 230-8611

Phone: +81-45-505-7435 Fax: +81-45-505-8902

#### Main business

Production of engines, shield tunneling machines, boilers and turbines, water facilities.



#### Teu Works

1 Kumozu-kokan-cho, Tsu-shi, Mie 514-0393 Phone: +81-59-246-2010 Fax: +81-59-246-2792

#### Main business

Production of steel structures such as bridges, harbor structures and building steel frames.

#### JFE Shoji Trade

#### JFE Shoji Trade Corporation

- Tokyo head office: Otemachi Financial City North Tower, 1-9-5 Otemachi, Chiyoda-ku, Tokyo 100-8070
- Phone: +81-3-5203-5053 Fax: +81-3-5203-5289
- Osaka head office: Dojima Avanza, 1-6-20, Dojima, Kita-ku, Osaka-shi, Osaka 530-8318
- Phone: +81-6-4795-7000 Fax: +81-6-4795-7400
- Net sales (consolidated): 1,125.8 billion yen
- Employees (consolidated): 7,498

Starting with the fiscal year under review, the JFE Group is now reporting under the International Financial Reporting Standards (IFRS) instead of the Japanese Generally Accepted Accounting Principles (JGAAP).

# JFE Group

# **Status of ISO 14001 Certification**

All JFE Steel and JFE Engineering production sites and JFE Shoji Trade domestic business offices have received certification. The status of certification for Group companies are as follows.

#### List of ISO 14001 Certified Companies (includes certification limited to certain sites of a company)

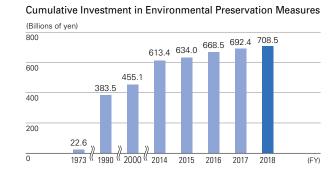
		tes of a company,	
	JFE MINERAL COMPANY, LTD.	JFE LOGISTICS CORPORATION	
	Mizushima Ferroalloy Co., Ltd.	JFE Techno-Research Corporation (JFE-TEC)*1	
	JFE Material Co., Ltd.	JFE Chemical Corp.	
	JFE Plastic Resource Corporation	JFE Metal Construction Inc.*1	
	JFE Bars & Shapes Corporation	JFE KYOWA YOKI CO. LTD*1	
JFE Steel Corporation	JFE Galvanizing & Coating Co., Ltd.	Japan Pail Corporation*1	
	JFE Container Co., Ltd.	JFE SETOUCHI LOGISTICS CORPORATION*1	
	JFE Welded Pipe Manufacturing Co., Ltd.	Guangzhou JFE Steel Sheet Co., Ltd.*2	
	JFE Pipe Fitting Mfg. Co., Ltd.	Thai Coated Steel Sheet Co., Ltd.	
	DAIWA KOHTAI CO. Ltd*1	Philippine Sinter Corporation	
	JFE Plant Engineering Co., Ltd.*1		
IFF Facility of a Community	J&T Recycling Corporation	Fujikako, Inc.	
JFE Engineering Corporation	JFE Aqua Machine and Service Corporation*1	Asuka Soken Co., Ltd.	
	JFE Shoji Coil Center Corporation	JFE Shoji Trade Matech Inc.*1	
	JFE Shoji Kohnan Steel Center Co., Ltd.	Kawasho Foods Corporation*1	
	Taisei Kogyo Corporation	K&I Tubular Corporation*1	
	Toyo Kinzoku Corporation	Tohsen Corporation*1	
	Naigai Steel Corporation	Hoshi Kinzoku Corporation*1	
	Nihon Jiseizai Kogyo Co., Ltd.	Dongguan JFE Shoji Steel Products Co., Ltd.	
	Hokuriku Steel Co., Ltd.	Guangzhou JFE Shoji Steel Products Co., Ltd.	
	Mizushima Steel Corporation	Jiangsu JFE Shoji Steel Products Co., Ltd.	
JFE Shoji Trade	Mizushima Metal Products Corporation	Zhejiang JFE Shoji Steel Products Co., Ltd.	
Corporation	JFE Shoji Electrical Steel Co., LTD.	JFE SHOJI STEEL PHILIPPINES, INC.	
	JFE Shoji Usuitakenzai Corporation*1	CENTRAL METALS (Thailand) Ltd.	
	JFE Shoji Electronics Corporation*1	JFE SHOJI STEEL VIETNAM CO., LTD.	
	JFE Shoji Pipe & Fitting Trade Corporation*1	JFE SHOJI STEEL HAI PHONG CO., LTD.	
	JFE Shoji Service Corporation*1	JFE SHOJI STEEL MALAYSIA SDN. BHD.	
	JFE Shoji Machinery & Materials Corporation*1	PT. JFE SHOJI STEEL INDONESIA	
	JFE Shoji Trade Steel Construction Materials Corporation*1	JFE SHOJI STEEL DE MEXICO, S.A. DE C.V.	
	JFE Shoji Terre One Corporation*1	JFE SHOJI STEEL INDIA PVT. LTD.	
	JFE Shoji Business Support, Inc.*1		

<sup>\*1</sup> Outside the scope of environmental data aggregation 
\*2 Equity method affiliates

# JFE Group's Environmental Accounting

#### Environmental Accounting

# Cumulative Investment in Energy Saving (Billions of yen) 500 452.8 466.2 - 474.9 - 492.9 400 323.5 300 200 100 29.3 0 1990 2000 2014 2015 2016 2017 2018 (EX)



#### Breakdown of Environmental Costs

		FY2017		FY2018	
Main Items		Investment (billion yen)	Cost (billion yen)	Investment (billion yen)	Cost (billion yen)
Management	Impact monitoring and measurement, and EMS expenses and education	0.2	2.5	0.3	2.7
Global warming countermeasures	Saving and efficiently use energy	18.0	27.8	12.4	28.6
Conservation of	Recycling industrial water	2.8	17.1	2.4	17.8
natural resources	Recycling and waste management of internally generated materials, etc.	0.09	5.3	1.77	4.8
	Air pollution countermeasures	19.1	35.6	9.9	31.6
Environmental protection	Water pollution countermeasures	1.6	9.2	1.8	10.0
	Prevention of soil contamination, noise, vibration and subsidences	0.02	0.7	0.00	0.6
Other	Charges, etc.	-	1.4	=	1.6
R&D	Technologies for protecting the environment, saving energy and preventing global warming	1.4	11.7	1.2	12.9
Societal activities	Support for nature preservation and forestation, information disclosure, exhibitions and public relations	-	0.7	-	0.7
Total		43.3	112.1	29.8	111.3

Note: Data cover all investment activities of JFE Steel Corporation and R&D activities of JFE Engineering Corporation.

# CO<sub>2</sub> Emissions of the JFE Group

#### CO<sub>2</sub> Emissions of the JFE Group



 $\mathsf{CO}_2$  Emission Factor for Purchased Electricity in FY2018

- JFE Steel uses the emission factor of the Commitment to a Low Carbon Society of the Japan Iron and Steel Federation for energy purchased in FY2017.
- JFE Steel's domestic consolidated subsidiaries, the JFE Engineering Group, and the JFE Shoji Trade Group apply the adjusted emission factors of each electric power company for each fiscal year.
- Overseas: based on each country's GHG protocol

Notes: Data for JFE Steel include CO<sub>2</sub> emissions from non-energy sources. Starting with FY2018, data for JFE Steel's subsidiaries and JFE Engineering's subsidiary include CO<sub>2</sub> emissions from non-energy sources.

#### CO<sub>2</sub> Emissions of the JFE Group (FY2018)

JFE Steel	JFE Engineering	JFE Shoji Trade
59,357 thousand t-CO <sub>2</sub>	212 thousand t-CO <sub>2</sub>	36 thousand t-CO <sub>2</sub>
99.58%	0.36%	0.06%

Data cover 76 companies, including JFE Steel and 30 major domestic and overseas subsidiaries, JFE Engineering and 10 major domestic subsidiaries, and JFE Shoji Trade and 33 major domestic and overseas subsidiaries.

#### Scope 3 Emissions of the JFE Group

	Catalana	CO <sub>2</sub> Emissions (Thousand t-CO <sub>2</sub> )	Calculation Mathed
	Category FY2018		Calculation Method
1	Purchased goods and services	13,371	Purchase prices for materials and outsourced work multiplied by CO <sub>2</sub> emission factor*
2	Capital goods	1,180	Capital investment cost multiplied by CO2 emission factor*
3	Fuel- and energy-related activities not included in Scope 1 or Scope 2	370	Annual consumption of electricity and steam multiplied by $\mbox{CO}_2$ emission factor*
4	Upstream transportation and delivery	491	Transportation distance stated in reports (based on Energy Saving Act) multiplied by CO <sub>2</sub> emission factor*
5	Waste generated in operations	100	Waste volume (by type) multiplied by CO <sub>2</sub> emission factor*
6	Business travel	4	Number of employees multiplied by CO <sub>2</sub> emission factor*
7	Employee commuting	49	Number of employees multiplied by CO <sub>2</sub> emission factor*
15	Investments	1,186	Emissions from companies of which more than 20% of their stock is held by the Group, and which are accountable under the Energy Saving Act, multiplied by the stock holding ratio

Coverage: (Categories 1, 2, 3, 4, 5) JFE Steel, 25 JFE Steel domestic subsidiaries, JFE Engineering, and JFE Shoji Trade (Category 6, 7) JFE Steel, 25 JFE Steel domestic subsidiaries, JFE Engineering, 10 JFE Engineering domestic subsidiaries, and JFE Shoji Trade (Category 15) Japan Marine United, and 9 JFE Steel equity-method affiliates (7 domestic and 2 overseas)

\*Sources: Green Value Chain Platform (Ministry of the Environment) and others

## **JFE Group Recycling Businesses**

#### Examples of Recycling and Processing (FY2018)

Content	Volume
Containers and packaging plastic bought at auction for FY2019	0.10 million tonnes
Waste plastic reused in iron and steelmaking process	0.12 million tonnes
Used fluorescent tubes processed	20 million tubes
Used consumer appliances processed	0.50 million units

Directly used in the iron and steelmaking process: 50 thousand tonnes Recovered gas used as fuel in steelworks: 70 thousand tonnes

#### Sapporo

• Food waste recycling plant



#### Sendai

- Plastic packaging-waste sorting and baling plant
- Plastic material recycling plant
- Fluorescent tube recycling plant
- Recycled pallet manufacturing plant
- Confidential document disposal plant
- Refuse paper and plastic (RPF) manufacturing plant

#### Toyama

• Rare metal recovery plant for spent catalysts

#### Kurashiki (Mizushima)

- Waste gasifying and melting furnace
- Waste wood carbonizing facility
- Electric furnace recycling plant

#### Chiba

- Waste gasifying and melting furnace
- Food waste recycling plant

#### Kashima

Electric furnace recycling plant

#### Tokyo

- Fluidized bed gasification and melting furnace
- Vertical furnace

#### Kawasaki

- Waste plastic recycling plants (Ogishima & Mizue)
- Waste PET bottle recycling plant
- Kiln-stoker incinerator
- Solid waste recycling plant
- NF Board™ manufacturing plant
- Consumer/office appliance recycling plant

#### Fukuyama

- Waste plastic recycling plant
- RPF manufacturing plant
- Fukuyama plastic material recycling plant
- Recycled pallet manufacturing plant
- Kiln incinerator
- Leachate-controlled landfill
- Liquid waste neutralization plant
- Refuse-derived fuel (RDF) gasifying power generation plant (commissioned operation)

#### Yokohama

- Kiln-stoker incinerator
- Kiln-ash melting furnace
- Liquid/sludge waste intermediate-treatment plant
- Dry cell and battery recycling plant
- Solid waste recycling plant
- Fluorescent tube recycling plant
- Plastic packaging-waste sorting and baling plant
- Food waste recycling plant

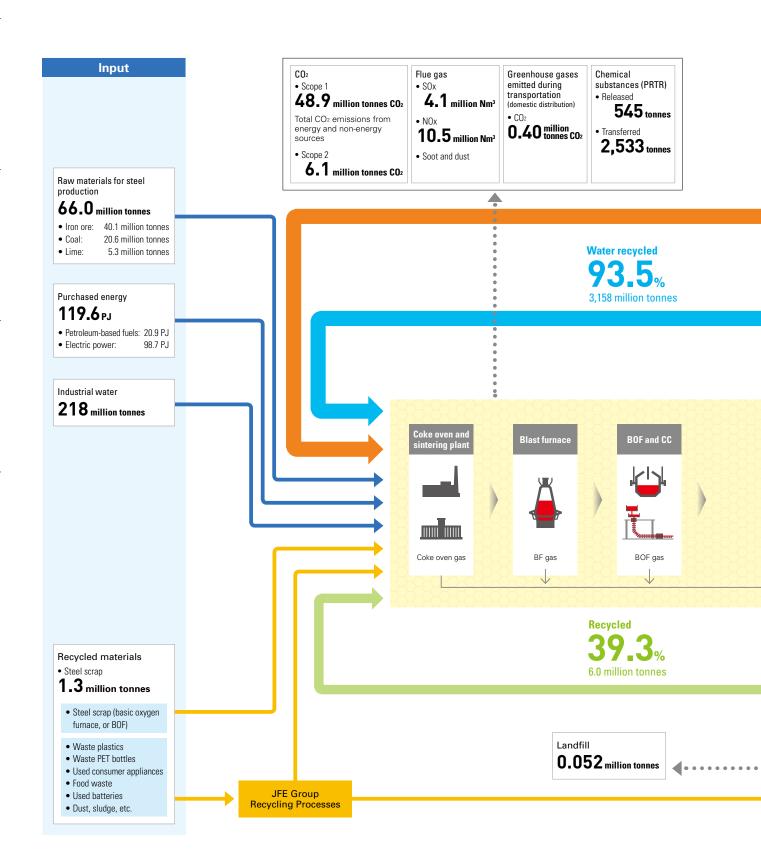
# JFE Group's Recycling Business List

#### JFE Group's Recycling Business List

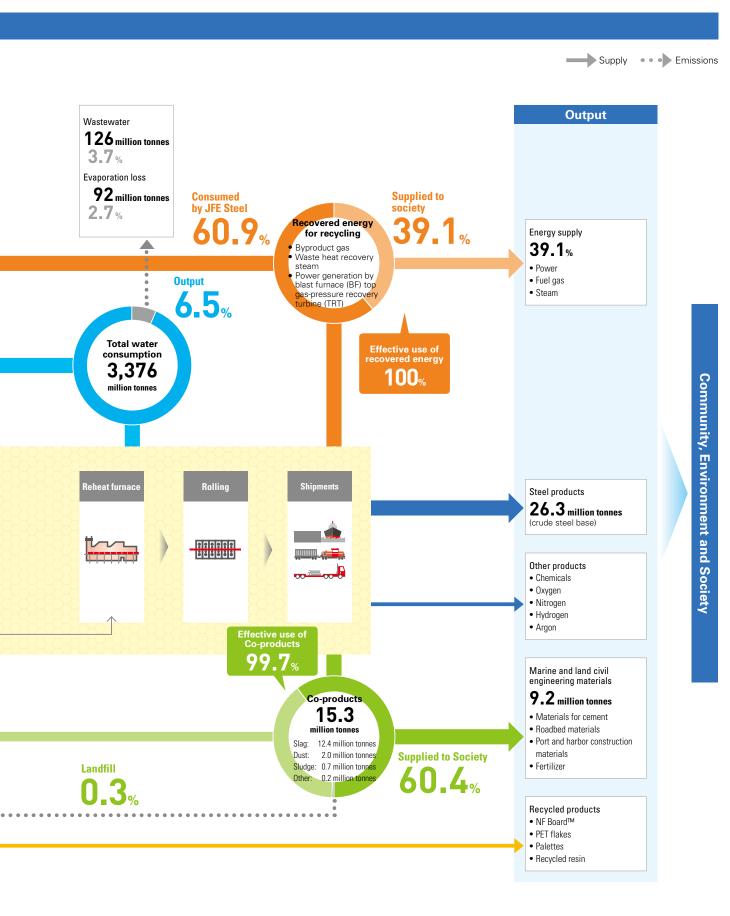
Sapon Be Fred Percy Exposition  All Texpoling Controlled Sendal Plant  All Texpoling Controlled Sendal Plant  Filter International Sendal Plant  Filter Inte	District	Name of the Companies, Plants and Offices	Facilities	Addresses
Serebit Flavet  Plattic interaction is expering plate Plattic interaction plate Plattic interaction interaction plate Plattic interaction interaction plate  July Flax & Shapes Exeptorities Chick Reporting Composition Chick Reporting Com	Sapporo	Sapporo Bio Food Recycle Corporation	Food waste recycling plant	45-53 Nakanuma-cho, Higashi-ku, Sapporo-shi, Hokkaido
Chibe  Ch	Sendai	Sendai Plant	Plastic material recycling plant Fluorescent tube recycling plant Recycled pallet manufacturing plant Confidential document disposal plant	Same as above Same as above Same as above Same as above
Chia Respulsing Center Chob Biogas Center Food water respoiring plant Tokyo Waterhant Co Claim  All Recycling Corporation Tokyo Waterhant Co Claim  All Recycling Corporation Tokyo Waterhant Co Claim  All Recycling Corporation Tokyo Waterhant Co Claim  Ongithma Recycling Plant Kawasaki File Claim  Water plainter recycling plant  Valorium Plantic Recycling Plant  Kawasaki Null Kawasaki-lau, Kawa	Kashima	JFE Bars & Shapes Corporation		7 Minamihama, Kamisu-shi, Ibaraki
Tokyo  To	Chiba	Chiba Recycling Center		
Use Plastic Recycling plant Kowasaki FC Bottel Recycling plant Mice recycling plant NF Bood Plant West plastic recycling plant NF Bood Plant NF Bood Plant West plastic recycling plant NF Bood Plant West plastic recycling plant NF Bood Plant NF Bood Plant West plastic recycling plant NF Bood Plant NF Bood Plant West plastic recycling plant NF Bood Plant NF Bood Plant West plastic recycling plant NF Bood Plant NF Bood Plant West plant NF Bood Plant NF Bood Plant West plant NF Bood Plant NF Boo	Tokyo			
Minus expecting plant NF Board** plant N		Ohgishima Recycling Plant Kawasaki PET Bottle Recycling Plant	Waste PET bottle recycling plant Kiln-stoker type incinerator	5-1 Mizue-cho, Kawasaki-ku, Kawasaki-shi, Kanagawa 5-73 Ohgi-machi, Kawasaki-ku, Kawasaki-shi, Kanagawa, and others
Home Appliance Recycling Plant  Consumer/office appliance recycling plant  For Recycling Corporation  Yokohama Eo Clean (Incinerator)  Yokohama Eo Clean (Incinerator)  Tarumi fluorescent light recycling plant  Yokohama Ensistes Recycling Plant  Tarumi fluorescent light recycling plant  Yokohama Plastics Recycling Plant  Xohama Recycle Plant  Toxin fluorescent light recycling plant  Yokohama Plastics Recycling Plant  Xohama Plastics Recycling Plant  Xohama Plastics Recycling Plant  Xohama Recycle Power Co., Ltd.  Waste gasifying and melting furnace  Liquid Master recycling plant  Yokohama Recycle Power Co., Ltd.  Waste pasifying and melting furnace  Liquid Master Recycling Plant  Vaste wood carbonization plant  Liquid Master Recycling Plant  Toxin fluorescent Light recycling Plant  Yokohama Recycle Power Co., Ltd.  Waste wood carbonization plant  Liquid Master Recycling plant  DC electric furnace recycling plant  Fukuyama Recycle Power Co., Ltd.  Pastic material recycling plant  Fukuyama Recycle Plant Fullowama Recycle Plant  Fukuyama Recycle Plant Fullowama Recycle Plant  Fukuyama Recycle Power Co., Ltd.  Recycle plallet manufacturing plant  Fukuyama Recycle Power Co., Ltd.  Refuse-derived fuel (PDF) gasifying power generation plant  Liquid waste neutralization plant  Fukuyama Recycle Power Co., Ltd.  Refuse-derived fuel (PDF) gasifying power generation plant  Liquid waste ensuration plant  DC electric arc furnace  107-8 Minoki-cho, Fukuyama-shi, Hiroshima  Same as above  Refuse-derived fuel (PDF) gasifying power gener	Kawasaki	Mizue recycling plant		-
Yokohama Eco Clean (Incinerator) Citemical works Citemical works Citemical works Citemical works Tsurumi fluorescent light recycling plant Yokohama Plastics Recycling plant Yokohama Plastics Recycling plant Yokohama Plastics Recycling plant Yokohama Plastics Recycling Plant  J Bio Food Recycle Co., Ltd Yokohama Recycle Plant  Waste gasifying and melting furnace  Liquid/sludge waste intermediate treatment plant Dy-cell and battery recycling plant Yokohama Plastics Recycling Plant Yokohama Plastics Recycling Plant Yokohama Recycle Co., Ltd Yokohama Recycle Plant  Waste gasifying and melting furnace  Liquid/sludge waste sorting and baling plant Yokohama Recycle Plant  Waste gasifying and melting furnace  1-14-5 Fukurara, Vokohama-shi, Kanagawa  Liquid/sludge waste intermediate treatment plant Dy-cell and battery recycling plant Yokohama Plastics Recycling Plant Yokohama Recycle Plant  Waste gasifying and melting furnace  1-14-5 Mizushimakawasaki-dori, Kurashiki-shi, Okayama  Liquid waste recycling plant DC electric furnace recycling plant DC electric are furnace  JEF Plastic Resource Corporation Fukuyama recycling plant Fukuyama Plastic Plant Fukuyama Plastic Plant Fukuyama Plastic Resource Corporation Fukuyama Plastic Resource Managama  Plastic recycling plant Fukuyama Plastic Resource Corporation Fukuyama Recycle Plant Fukuyama Recycle Plant Fukuyama Recycle Plant Fukuyama Recycle Plant Fukuyama Plastic Resource Corporation Fukuy			Consumer/office appliance recycling plant	6-1 Mizue-cho, Kawasaki-ku, Kawasaki-shi, Kanagawa
Yokohama Recycle Plant  Mizushima Eco-Works Co., Ltd.  Waste gasifying and melting furnace  1-14-5 Mizushimakawasaki-dori, Kurashiki-shi, Okayama  Kurashiki  Mizushima Eco-Works Co., Ltd.  Waste gasifying and melting furnace  1-14-5 Mizushimakawasaki-dori, Kurashiki-shi, Okayama  JFE Environmental Service Corporation  Kurashiki Plant  JFE Bars & Shapes Corporation  Electric-furnace recycling plant  DC electric arc furnace  JFE Plastic Resource Corporation  Fukuyama Recycling plant  Fukuyama Recycled Pallet Plant  Fukuyama PM Recycling Plant  Fukuyama Recycled Pallet Plant  Fukuyama Recycled Pallet Plant  Fukuyama Recycled Pallet Plant  Fukuyama Recycled Power Co., Ltd.  Refuse-derived fuel (RDF) gasifying power generation plant  Fukuyama Recycle Power Co., Ltd.  Refuse-derived fuel (RDF) gasifying power generation plant  Locommissioned operation  107-8 Minoki-cho, Fukuyama-shi, Hiroshima	Yokohama	Yokohama Eco Clean (Incinerator)  Chemical works  Tsurumi fluorescent light recycling plant Yokohama Plastics Recycling Plant	Kiln-ash melting furnace Liquid/sludge waste intermediate treatment plant Dry-cell and battery recycling plant Fluorescent tube recycling plant Yokohama City plastic packaging waste sorting and baling plant	Same as above 3-1 Benten-cho, Tsurumi-ku, Yokohama-shi, Kanagawa 2-1-8 Suehiro-cho, Tsurumi-ku, Yokohama-shi, Kanagawa Same as above Same as above
Kurashiki (Mizushima)  JFE Environmental Service Corporation Kurashiki Plant  Waste wood carbonization plant  JFE Bars & Shapes Corporation  Electric-furnace recycling plant DC electric arc furnace  JFE Plastic Resource Corporation Fukuyama recycling plant  J&T Recycling Corporation Fukuyama PM Recycling Plant Fukuyama PM Recycling Plant Fukuyama Recycled Pallet Plant Fukuyama Incinerator  Fukuyama Incinerator  Fukuyama Recycled Power Co., Ltd.  Refuse-derived fuel (RDF) gasifying power generation plant (commissioned operation)  TOV electric arc furnace  1-5-2 Mizushimakawasaki-dori, Kurashiki-shi, Okayama 1-5-2 Mizushimakawasaki-dori, Kurashiki-shi, Okayama, and others  1-5-2 Mizushimakawasaki-dori, Kurashiki-shi, O		,	Food waste recycling facility	2-1-5 Suehiro-cho, Tsurumi-ku, Yokohama-shi, Kanagawa
Waste wood carbonization plant   1-14-1 Mizushimakawasaki-dori, Kurashiki-shi, Okayama		Mizushima Eco-Works Co., Ltd.	Waste gasifying and melting furnace	1-14-5 Mizushimakawasaki-dori, Kurashiki-shi, Okayama
DC electric arc furnace  JFE Plastic Resource Corporation Fukuyama recycling plant  Waste plastic recycling plant  J&T Recycling Corporation Fukuyama RPF Plant Fukuyama PM Recycling Plant Fukuyama PM Recycling Plant Fukuyama PM Recycling Plant Fukuyama Recycled Pallet Plant Fukuyama Incinerator  Fukuyama Incinerator  Fukuyama Recycled Power Co., Ltd.  Refuse-derived fuel (RDF) gasifying power generation plant (commissioned operation)  1-5-2 Mizushimakawasaki-dori, Kurashiki-shi, Okayama, and others  113 Minoki-cho, Fukuyama-shi, Hiroshima  115-1 Minoki-cho, Fukuyama-shi, Hiroshima  115-1 Minoki-cho, Fukuyama-shi, Hiroshima  Same as above  1 Kokan-cho, Fukuyama-shi, Hiroshima  Same as above  1 Kokan-cho, Fukuyama-shi, Hiroshima  107-8 Minoki-cho, Fukuyama-shi, Hiroshima		·	Waste wood carbonization plant	1-14-1 Mizushimakawasaki-dori, Kurashiki-shi, Okayama
Fukuyama recycling plant  J&T Recycling Corporation Fukuyama RPF Plant Fukuyama PM Recycling Plant Fukuyama RPF Plant Fukuyama Recycling Plant Recycling plant Same as above I Kokan-cho, Fukuyama-shi, Hiroshima Same as above I Kokan-cho, Fukuyama-shi, Hiroshima Same as above  Fukuyama Recycling Plant Fukuyama Recycling Plant Fukuyama Recycling Plant Recycling plant Same as above  107-8 Minoki-cho, Fukuyama-shi, Hiroshima (commissioned operation)		JFE Bars & Shapes Corporation	, 01	1-5-2 Mizushimakawasaki-dori, Kurashiki-shi, Okayama, and others
Fukuyama RPF Plant Fukuyama PM Recycling Plant Fukuyama PM Recycled Pallet Plant Fukuyama Recycled Pallet Plant Fukuyama Incinerator  Fukuyama Incinerator  Fukuyama Recycled Power Co., Ltd.  Fukuyama Recycle Power Co., Ltd.  RPF manufacturing plant Plastic material recycling plant Same as above Same as above 1 Kokan-cho, Fukuyama-shi, Hiroshima Same as above Same as above  Fukuyama Recycle Power Co., Ltd.  Refuse-derived fuel (RDF) gasifying power generation plant (commissioned operation)		·	Waste plastic recycling plant	113 Minoki-cho, Fukuyama-shi, Hiroshima
(commissioned operation)	Fukuyama	Fukuyama RPF Plant Fukuyama PM Recycling Plant Fukuyama Recycled Pallet Plant	Plastic material recycling plant Recycled pallet manufacturing plant Kiln incinerator Leachate-controlled landfill	Same as above Same as above 1 Kokan-cho, Fukuyama-shi, Hiroshima Same as above
Toyama JFE Material Corporation Rare metal recovery plant for spent catalysts 2-9-38 Shosei-machi, Imizu-shi, Toyama		Fukuyama Recycle Power Co., Ltd.		107-8 Minoki-cho, Fukuyama-shi, Hiroshima
	Toyama	JFE Material Corporation	Rare metal recovery plant for spent catalysts	2-9-38 Shosei-machi, Imizu-shi, Toyama

# JFE Steel

# **Material Flow**



JFE Steel works to reduce the environmental impact of its iron and steelmaking processes, including through the effective use of resources. The company recycles **93.5%** of the water it uses for production and uses **99.7%** of its co-products, such as iron-steel slag. In addition, **100%** of co-product gas generated during production is reused as fuel for reheating slabs, generating power for internal use and supplying power to the public.

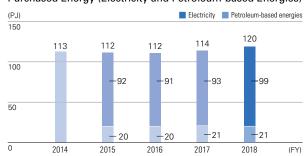


# Input Materials

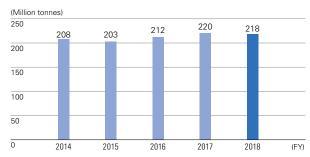
#### Materials for Steel Production



#### Purchased Energy (Electricity and Petroleum-based Energies)



#### Industrial Water



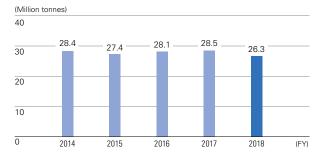
#### Water Used by JFE Steel Group Subsidiaries

Name of Company	Amount of Water Used (m³)
JFE Chemical Corp.	5,391,618
JFE Bars & Shapes Corporation	4,638,438
JFE Material Co., Ltd.	3,483,462
JFE MINERAL COMPANY, LTD.	2,387,229
JFE Galvanizing & Coating Co., Ltd.	1,244,614
JFE PRECISION CORPORATION	844,359
Galvatex Corporation	674,427
Mizushima Ferroalloy Co., Ltd.	451,622
JFE LIFE CORPORATION	426,992
JFE Container Co., Ltd.	297,120
JFE LOGISTICS CORPORATION	102,380
JFE Techno-wire Corporation	100,284
JFE Metal Products & Engineering Inc.	86,193

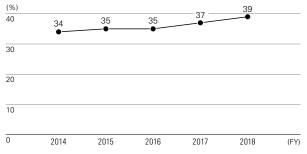
p oubsidiaries	
Name of Company	Amount of Water Used (m³)
JFE KENZAI FENCE CO., LTD.	72,909
GECOSS CORPORATION	63,658
JFE Welded Pipe Manufacturing Co., Ltd.	59,420
JFE ROCKFIBER CORPORATION	37,890
K-PLASHEET CORPORATION	32,026
JFE Kozai Corporation	26,173
JFE Plastic Resource Corporation	17,649
MIZUSHIMA RIVERMENT CORP.	14,988
CHIBA RIVERMENT AND CEMENT CORP.	10,978
JFE Pipe Fitting Mfg. Co., Ltd.	8,820
J-Logitec Co., Ltd.	3,020
JFE Steel Pipe Co., Ltd.	1,537
Total	20,477,806

# **Output Products**

#### Steel Products



#### Energy Supply Rate for Recovered Energy



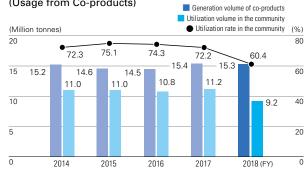
#### Recycled products



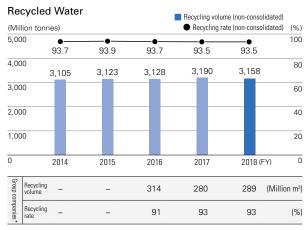
#### Other Products

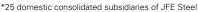
• Chemicals • Oxygen • Nitrogen • Hydrogen • Argon

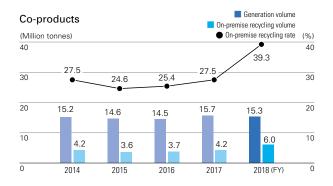
# Marine & Land Civil Engineering Materials (Usage from Co-products)



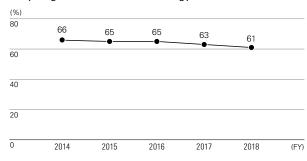
# **Recycled Resources**







#### Recycling Rate for Recovered Energy



# CO<sub>2</sub> Emissions and Energy Consumption

#### Status of the JFE Steel Group

#### CO<sub>2</sub> Emissions



Data cover JFE Steel, 25 domestic subsidiaries and 5 overseas subsidiaries. Notes: Data for JFE Steel include CO<sub>2</sub> emissions from non-energy sources. Starting with FY2018, data for JFE Steel's subsidiaries include CO<sub>2</sub> emissions from non-energy sources.

#### CO<sub>2</sub> Emission Factor for Purchased Electricity in FY2018

- JFE Steel uses the emission factor of the Commitment to a Low Carbon Society of the Japan Iron and Steel Federation for energy purchased in FY2017.
- JFE Steel's domestic consolidated subsidiaries apply the adjusted emission factors of each electric power company for each fiscal year.
- Overseas: based on each country's GHG protocol

#### CO<sub>2</sub> Emissions of JFE Steel Group Subsidiaries (FY2018)

	(1 002)
Name of Company	CO <sub>2</sub> Emissions
JFE MINERAL COMPANY, LTD.	1,073,561
JFE Bars & Shapes Corporation	626,108
Mizushima Ferroalloy Co., Ltd.	316,314
JFE Chemical Corp.	266,271
JFE LOGISTICS CORPORATION	172,683
JFE Material Co., Ltd.	75,335
JFE Galvanizing & Coating Co., Ltd.	74,329
JFE ROCKFIBER CORPORATION	36,270
JFE Pipe Fitting Mfg. Co., Ltd.	25,129
JFE Plastic Resource Corporation	17,176
MIZUSHIMA RIVERMENT CORP.	12,877
JFE Container Co., Ltd.	11,029
J-Logitec Co., Ltd.	9,900
Galvatex Corporation	8,985
JFE Metal Products & Engineering Inc.	8,773
JFE Welded Pipe Manufacturing Co., Ltd.	7,255
JFE Techno-wire Corporation	7,168
JFE PRECISION CORPORATION	6,973
K-PLASHEET CORPORATION	6,262
JFE LIFE CORPORATION	5,227
CHIBA RIVERMENT AND CEMENT CORP.	3,813
JFE KENZAI FENCE CO., LTD.	3,794
JFE Steel Pipe Co., Ltd.	3,506
GECOSS CORPORATION	3,212
JFE Kozai Corporation	1,277
5 overseas companies	1,496,529
Total	4,279,756
The totals do not add up du	ie to rounding

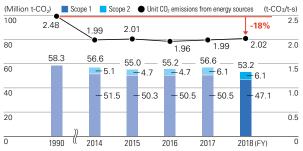
The totals do not add up due to rounding.

# Energy Consumption of JFE Steel Group Subsidiaries (FY2018)

Group Subsidiaries (FY2018)				
	(GJ)			
Name of Company	Consumption			
JFE Bars & Shapes Corporation	10,971,744			
JFE MINERAL COMPANY, LTD.	6,386,031			
JFE Chemical Corp.	5,064,276			
Mizushima Ferroalloy Co., Ltd.	3,042,647			
JFE LOGISTICS CORPORATION	2,495,532			
JFE Galvanizing & Coating Co., Ltd.	1,474,706			
JFE Material Co., Ltd.	1,238,860			
JFE ROCKFIBER CORPORATION	529,568			
JFE Pipe Fitting Mfg. Co., Ltd.	389,637			
JFE Plastic Resource Corporation	389,074			
JFE Container Co., Ltd.	228,964			
JFE Metal Products & Engineering Inc.	219,947			
JFE Welded Pipe Manufacturing Co., Ltd.	193,293			
Galvatex Corporation	183,565			
MIZUSHIMA RIVERMENT CORP.	162,414			
JFE Techno-wire Corporation	148,188			
J-Logitec Co., Ltd.	144,376			
JFE LIFE CORPORATION	140,431			
CHIBA RIVERMENT AND CEMENT CORP.	138,585			
JFE PRECISION CORPORATION	128,170			
K-PLASHEET CORPORATION	103,198			
JFE KENZAI FENCE CO., LTD.	85,309			
JFE Kozai Corporation	84,034			
JFE Steel Pipe Co., Ltd.	69,991			
GECOSS CORPORATION	65,740			
5 overseas companies	20,046,513			
Total	54,124,793			

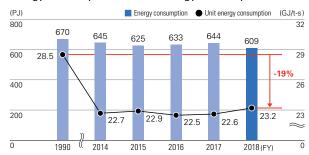
#### Status of JFE Steel

#### CO2 Emissions from Energy Sources and Unit CO2 Emissions



Notes: The CO<sub>2</sub> emissions and emission intensity in FY2018 are calculated using the CO<sub>2</sub> emission factor for electricity purchased in FY2017 on the Japan Iron and Steel Federation's Commitment to a Low Carbon Society.

#### **Energy Consumption and Unit Energy Consumption**



# Changes in Unit CO<sub>2</sub> Emissions and Crude Steel Production vs. FY1990

i roddolloll ve					(70)
	2014	2015	2016	2017	2018
Unit Emissions	-20	-19	-21	-20	-18
Crude Steel Production	21	16	19	21	12

# Changes in Unit Energy Consumption and Crude Steel Production vs. FY1990

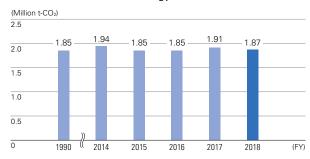
 Production vs. FY1990
 (%)

 2014
 2015
 2016
 2017
 2018

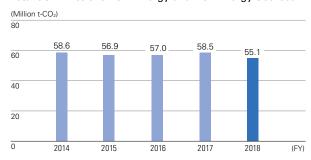
 Unit Emissions
 -20
 -20
 -21
 -21
 -19

 Crude Steel Production
 21
 16
 19
 21
 12

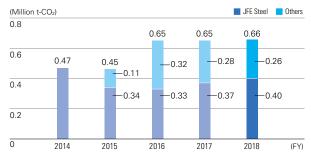
#### CO<sub>2</sub> Emissions from Non-Energy Sources of JFE Steel



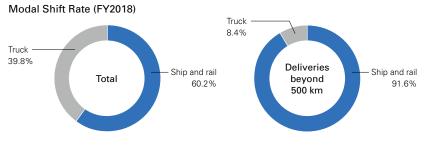
#### Total CO<sub>2</sub> Emissions from Energy and Non-Energy Sources




#### Greenhouse Gas Emitted During Transportation



Data cover JFE Steel and 11 domestic and overseas subsidiaries, which are specified consigners designated under the Japanese Energy Saving Act. For Others, data up to FY2015 consist of emissions from trucks and railways used by the Group companies, while the scope is expanded to truck, rail and ship from FY2016.



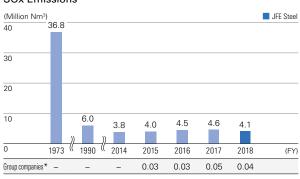


Scope of calculation: All products and half-finished products transported in Japan

# **Disposed Substances**

#### Atmospheric Emissions

#### SOx Emissions



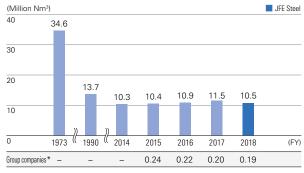
<sup>\*13</sup> JFE Steel consolidated subsidiaries in Japan.

#### SOx Emissions of JFE Steel Group Subsidiaries

Name of Company	SOx (Nm³)
JFE Material Co., Ltd.	10,846
JFE Chemical Corp.	8,455
JFE MINERAL COMPANY, LTD.	8,366
JFE Bars & Shapes Corporation	5,362
JFE Galvanizing & Coating Co., Ltd.	1,763
JFE PRECISION CORPORATION	1,148
Mizushima Ferroalloy Co., Ltd.	266

Name of Company	SOx (Nm³)
K-PLASHEET CORPORATION	205
JFE Container Co., Ltd.	143
JFE Plastic Resource Corporation	134
CHIBA RIVERMENT AND CEMENT CORP.	60
JFE Metal Products & Engineering Inc.	53
JFE Pipe Fitting Mfg. Co., Ltd.	38
Total	36,839

#### **NOx Emissions**



<sup>\*13</sup> JFE Steel consolidated subsidiaries in Japan.

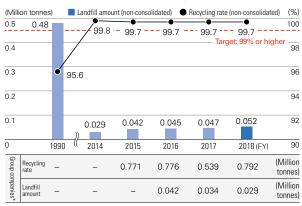
#### NOx Emissions of JFE Steel Group Subsidiaries

Name of Company	NOx (Nm³)
JFE MINERAL COMPANY, LTD.	52,703
JFE Chemical Corp.	50,265
Mizushima Ferroalloy Co., Ltd.	29,838
JFE Material Co., Ltd.	25,522
JFE Galvanizing & Coating Co., Ltd.	10,650
JFE Bars & Shapes Corporation	9,476
JFE Metal Products & Engineering Inc.	2,050

Name of Company	NOx (Nm³)
MIZUSHIMA RIVERMENT CORP.	1,392
Galvatex Corporation	1,110
CHIBA RIVERMENT AND CEMENT CORP.	932
JFE Pipe Fitting Mfg. Co., Ltd.	671
JFE Plastic Resource Corporation	540
JFE PRECISION CORPORATION	187
Total	185,335

#### Co-product Disposal

#### Landfill of Co-products and Recycling Rates



<sup>\*25</sup> JFE Steel consolidated subsidiaries in Japan.

# Generation of Co-product and Landfill Amount of JFE Steel Group Subsidiaries

Name of Company	Co-products Generated (tonnes)	Landfill Amount (tonnes)
JFE Bars & Shapes Corporation	207,806	2,270
JFE MINERAL COMPANY, LTD.	204,736	105
Mizushima Ferroalloy Co., Ltd.	129,518	16,729
JFE Material Co., Ltd.	68,122	4,297
JFE Plastic Resource Corporation	43,349	576
JFE Galvanizing & Coating Co., Ltd.	37,736	25
JFE Kozai Corporation	21,767	7
GECOSS CORPORATION	21,589	418
JFE Welded Pipe Manufacturing Co., Ltd.	16,149	86
JFE ROCKFIBER CORPORATION	11,191	3,095
JFE Container Co., Ltd.	7,532	273
JFE Pipe Fitting Mfg. Co., Ltd.	7,371	0
JFE Metal Products & Engineering Inc.	5,135	39
Galvatex Corporation	4,109	640
JFE LOGISTICS CORPORATION	1,783	280
JFE Techno-wire Corporation	1,116	38
CHIBA RIVERMENT AND CEMENT CORP.	860	1
JFE KENZAI FENCE CO., LTD.	789	31
K-PLASHEET CORPORATION	759	1
JFE Chemical Corp.	168	98
JFE LIFE CORPORATION	83	68
MIZUSHIMA RIVERMENT CORP.	8	0
JFE PRECISION CORPORATION	0	0
JFE Steel Pipe Co., Ltd.	0	146
J-Logitec Co., Ltd.	0	10
Total	791,677	29,234

#### Discharge into Waterways

#### Chemical Oxygen Demand (COD)



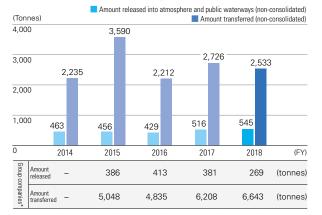
<sup>\*12</sup> JFE Steel consolidated subsidiaries in Japan.

#### Wastewater and Evaporation Loss



#### Management of Chemical Substances

#### Release and Transfer of PRTR-registered Substances



#### \*18 JFE Steel consolidated subsidiaries in Japan.

#### **VOC Emissions**



#### Substances Reported under PRTR (all Companies)

(Tonnes/year, for dioxins: g-TEQ/year)

Substance		Volume Released Volume Transferred					ansferred
No.	Substance	Air	Water Area	Soil	On-premise Landfill	Sewer	Off-premise
1	Zinc compounds (water-soluble)	0	12	0	0	0	0
15	Acenaphthene	0.028	0	0	0	0	0
31	Antimony and its compounds	0	0.26	0	0	0	18
33	Asbestos	0	0	0	0	0	1.47
53	Ethylbenzene	67	0	0	0	0	19
80	Xylene	136	0	0	0	0	22
83	Cumene	1.1	0	0	0	0	0
87	Chromium and chromium(III) compounds	0.076	0.45	0	7.2	0	1,116
88	Chromium(VI) compounds	0.0018	0.13	0	0	0	0.541
132	Cobalt and its compounds	0	0	0	0	0	0.002
144	Inorganic cyanide compounds (except complex salts and cyanates)	0	5.6	0	0	0	0
185	Dichloropentafluoropropane; HCFC-225	42	0	0	0	0	0
186	Dichloromethane; methylene dichloride	24	0	0	0	0	0
240	Styrene	10	0	0	0	0	0
242	Selenium and its compounds	0	0.17	0	0	0	1.9
243	Dioxins	4.1	0.000003	0	0	0	0
262	Tetrachloroethylene	25	0	0	0	0	0
272	Copper salts (water-soluble, except complex salts)	0	0.067	0	0	0	C
281	Trichloroethylene	1.1	0	0	0	0	C
296	1,2,4-trimethylbenzene	6.9	0	0	0	0	0.11
297	1,3,5-trimethylbenzene	4.2	0	0	0	0	C
300	Toluene	78	0	0	0	0	1.5
302	Naphthalene	1.2	0	0	0	0	0.19
305	Lead compounds	0	0	0	0	0	300
308	Nickel	0.0029	0	0	0	0	90
309	Nickel compounds	0.0089	2.4	0	0	0	52
321	Vanadium compounds	0	0	0	0	0	18
333	Hydrazine	0	0.19	0	0	0	C
340	Biphenyl	0.009	0	0	0	0	C
353	Diethyl phthalate	0	0	0	0	0	1.4
374	Hydrogen fluoride and its water-soluble salts	0	48	0	0	0	23
384	1-bromopropane	2	0	0	0	0	0
392	N-hexane	0.0059	0	0	0	0	С
400	Benzene	17	0	0	0	0	C
405	Boron compounds	0	20	0	0	0	3.9
406	Polychlorinated biphenyls; PCBs	0	0	0	0	0	11
407	Poly(oxyethylene) alkyl ether (alkyl C = 12 - 15)	0	1.6	0	0	0	C
412	Manganese and its compounds	0.0627	26	0	0	0	630
438	Methylnaphthalene	0.033	0	0	0	0	(
453	Molybdenum and its compounds	0.0015	5.8	0	0	0	224
	Subtotal	415.69	121.91	0	7.2	0	2,533.35
	Total		54			2,5	

The total does not include dioxins.

#### Substances Reported under PRTR (Chiba District of East Japan Works)

(Tonnes/year, for dioxins: g-TEQ/year)

Substance			Volume F	leleased		Volume Transferred		
No.	Substance	Air	Water Area	Soil	On-premise Landfill	Sewer	Off-premise	
1	Zinc compounds (water-soluble)	0	0.14	0	0	0	0	
15	Acenaphthene	0.028	0	0	0	0	0	
53	Ethylbenzene	0.29	0	0	0	0	0	
80	Xylene	0.62	0	0	0	0	0	
87	Chromium and chromium(III) compounds	0	0.3	0	0	0	1,000	
88	Chromium(VI) compounds	0	0.13	0	0	0	0.0011	
185	Dichloropentafluoropropane; HCFC-225	42	0	0	0	0	0	
243	Dioxins	0.031	0	0	0	0	0	
272	Copper salts (water-soluble, except complex salts)	0	0.067	0	0	0	0	
300	Toluene	2	0	0	0	0	0	
302	Naphthalene	0.18	0	0	0	0	0	
308	Nickel	0	0	0	0	0	90	
309	Nickel compounds	0.002	1.8	0	0	0	18	
333	Hydrazine	0	0.19	0	0	0	0	
340	Biphenyl	0.009	0	0	0	0	0	
374	Hydrogen fluoride and its water-soluble salts	0	39	0	0	0	23	
400	Benzene	2.1	0	0	0	0	0	
405	Boron compounds	0	6.1	0	0	0	0	
406	Polychlorinated biphenyls; PCBs	0	0	0	0	0	4.8	
412	Manganese and its compounds	0.0077	0.74	0	0	0	93	
438	Methylnaphthalene	0.033	0	0	0	0	0	
453	Molybdenum and its compounds	0	2.8	0	0	0	3.5	
	Subtotal	47.27	51.45	0	0	0	1,232.3	
	Total		9	9		1,23	32.3	

The total does not include dioxins.

#### Substances Reported under PRTR (Keihin District of East Japan Works)

(Tonnes/year, for dioxins: g-TEQ/year)

Substance			Volume F	Released		Volume Tra	ansferred
No.	Substance	Air	Water Area	Soil	On-premise Landfill	Sewer	Off-premise
53	Ethylbenzene	2	0	0	0	0	1
80	Xylene	5	0	0	0	0	1.6
87	Chromium and chromium(III) compounds	0.022	0	0	0	0	54
88	Chromium(VI) compounds	0.0018	0	0	0	0	0
240	Styrene	0.12	0	0	0	0	0
243	Dioxins	1.6	0	0	0	0	0
300	Toluene	16	0	0	0	0	1.4
302	Naphthalene	0.067	0	0	0	0	0
309	Nickel compounds	0.0022	0	0	0	0	2.9
353	Diethyl phthalate	0	0	0	0	0	1.4
400	Benzene	5.1	0	0	0	0	0
405	Boron compounds	0	2.5	0	0	0	0
406	Polychlorinated biphenyls; PCBs	0	0	0	0	0	6.6
412	Manganese and its compounds	0.011	1.1	0	0	0	210
453	Molybdenum and its compounds	0.0014	1.7	0	0	0	220
	Subtotal	28.33	5.3	0	0	0	498.9
	Total		3	4		498	3.9

The total does not include dioxins.

There was no release and transfer of PRTR-registered substances at Nishinomiya District.

#### Substances Reported under PRTR (Kurashiki District of West Japan Works)

(Tonnes/year, for dioxins: g-TEQ/year)

Substance			Volume Released				Volume Transferred	
No.	Substance	Air	Water Area	Soil	On-premise Landfill	Sewer	Off-premise	
1	Zinc compounds (water-soluble)	0	9.3	0	0	0	0	
31	Antimony and its compounds	0	0.14	0	0	0	0	
33	Asbestos	0	0	0	0	0	0.54	
53	Ethylbenzene	4	0	0	0	0	0	
80	Xylene	6.2	0	0	0	0	0	
87	Chromium and chromium(III) compounds	0.0099	0	0	0	0	22	
88	Chromium(VI) compounds	0	0	0	0	0	0.54	
144	Inorganic cyanide compounds (except complex salts and cyanates)	0	5.6	0	0	0	0	
186	Dichloromethane; methylene dichloride	9.9	0	0	0	0	0	
242	Selenium and its compounds	0	0.17	0	0	0	1.9	
243	Dioxins	0.34	0	0	0	0	0	
262	Tetrachloroethylene	1.8	0	0	0	0	0	
296	1,2,4-trimethylbenzene	1.9	0	0	0	0	0	
300	Toluene	27	0	0	0	0	0	
309	Nickel compounds	0.005	0	0	0	0	3.2	
400	Benzene	2.4	0	0	0	0	0	
405	Boron compounds	0	9.1	0	0	0	1.7	
407	Poly(oxyethylene) alkyl ether (alkyl C=12-15)	0	1.6	0	0	0	0	
412	Manganese and its compounds	0.023	19	0	0	0	100	
453	Molybdenum and its compounds	0	0.82	0	0	0	0	
	Subtotal	53.24	45.73	0	0	0	129.88	
	Total		9	9		129	.88	

The total does not include dioxins.

#### Substances Reported under PRTR (Konan District of West Japan Works)

(Tonnes/year)

Substance No.	Substance		Volume F	Volume Transferred			
		Air	Water Area	Soil	On-premise Landfill	Sewer	Off-premise
300	Toluene	1.7	0	0	0	0	0
	Subtotal	1.7	0	0	0	0	0
	Total		1.	.7		(	)

#### Substances Reported under PRTR (Fukuyama District of West Japan Works)

(Tonnes/year, for dioxins: g-TEQ/year)

Substance			Volume Re	eleased		Volume Tr	ansferred
No.	Substance	Air	Water Area	Soil	On-premise Landfill	Sewer	Off-premise
1	Zinc compounds (water-soluble)	0	2.2	0	0	0	0
31	Antimony and its compounds	0	0.12	0	0	0	18
33	Asbestos	0	0	0	0	0	0.93
53	Ethylbenzene	30	0	0	0	0	18
80	Xylene	89	0	0	0	0	20
87	Chromium and chromium(III) compounds	0.041	0	0	0	0	28
132	Cobalt and its compounds	0	0	0	0	0	0.002
186	Dichloromethane; methylene dichloride	14	0	0	0	0	0
240	Styrene	1.2	0	0	0	0	0
243	Dioxins	1.4	0	0	0	0	0
262	Tetrachloroethylene	23	0	0	0	0	0
281	Trichloroethylene	1.1	0	0	0	0	0
296	1,2,4-trimethylbenzene	3.6	0	0	0	0	0.11
300	Toluene	24	0	0	0	0	0.058
302	Naphthalene	0.98	0	0	0	0	0.19
305	Lead compounds	0	0	0	0	0	180
308	Nickel	0.0029	0	0	0	0	0
309	Nickel compounds	0	0.55	0	0	0	25
321	Vanadium compounds	0	0	0	0	0	18
374	Hydrogen fluoride and its water-soluble salts	0	8.8	0	0	0	0
400	Benzene	7.4	0	0	0	0	0
405	Boron compounds	0	1.5	0	0	0	1.8
412	Manganese and its compounds	0.021	4.8	0	0	0	140
453	Molybdenum and its compounds	0.0001	0.22	0	0	0	0
	Subtotal	194.35	18.19	0	0	0	450.09
	Total		213	3		450	.09

The total does not include dioxins.

#### Substances Reported under PRTR (Chita Works)

(Tonnes/year)

Substance			Volume F	Released		Volume Transferred	
No.	Substance	Air	Water Area	Soil	On-premise Landfill	Sewer	Off-premise
1	Zinc compounds (water-soluble)	0	0.041	0	0	0	0
53	Ethylbenzene	31	0	0	0	0	0
80	Xylene	35	0	0	0	0	0
83	Cumene	1.1	0	0	0	0	0
87	Chromium and chromium(III) compounds	0	0.15	0	0	0	0.2
240	Styrene	8.8	0	0	0	0	0
296	1,2,4-trimethylbenzene	1.4	0	0	0	0	0
297	1,3,5-trimethylbenzene	4.2	0	0	0	0	0
300	Toluene	7.3	0	0	0	0	0
309	Nickel compounds	0	0.036	0	0	0	2.5
384	1-bromopropane	2	0	0	0	0	0
392	N-hexane	0.0059	0	0	0	0	0
405	Boron compounds	0	0.79	0	0	0	0
412	Manganese and its compounds	0	0.17	0	0	0	12
453	Molybdenum and its compounds	0	0.24	0	0	0	0.078
	Subtotal	90.81	1.43	0	0	0	14.78
	Total		9	2		14.	.78

#### Substances Reported under PRTR (Sendai Works)

(Tonnes/year, for dioxins: g-TEQ/year)

Substance	Substance		Volume F	Volume Transferred			
No.		Air	Water Area	Soil	On-premise Landfill	Sewer	Off-premise
87	Chromium and chromium(III) compounds	0	0	0	7.2	0	12
243	Dioxins	0.71	0	0	0	0	0
305	Lead compounds	0	0	0	0	0	120
412	Manganese and its compounds	0	0	0	0	0	75
	Subtotal		0	0	7.2	0	207
	Total		7.	.2		20	)7

The total does not include dioxins.

#### All Substances Reported under PRTR by Group Companies

#### Substances Reported under PRTR (JFE ROCKFIBER CORPORATION)

(Tonnes/year)

Substance	Substance		Volume F	Volume Transferred			
No.		Air	Water Area	Soil	On-premise Landfill	Sewer	Off-premise
277	Triethylamine	0.89	0	0	0	0	0
349	Phenol	6.5	0	0	0	0	0
411	Formaldehyde	3.7	0	0	0	0	0
	Subtotal	11	0	0	0	0	0
	Total		1	1		C	)

#### Substances Reported under PRTR (Mizushima Ferroalloy Co., Ltd.)

(Tonnes/year)

Substance	Substance		Volume F	Volume Transferred			
No.		Air	Water Area	Soil	On-premise Landfill	Sewer	Off-premise
87	Chromium and chromium(III) compounds	0	0	0	0	0	3.7
405	Boron compounds	0.008	0	0	0	0	3.2
412	Manganese and its compounds	5.7	0	0	0	0	3,600
Subtotal		5.71	0	0	0	0	3,607
Total			6	<b>i</b>		3,6	607

#### Substances Reported under PRTR (JFE Material Co., Ltd.)

(Tonnes/year, for dioxins: g-TEQ/year)

Substance			Volume F	leleased		Volume Transferred		
No.	Substance	Air	Water Area	Soil	On-premise Landfill	Sewer	Off-premise	
1	Zinc compounds (water-soluble)	0	0.028	0	0	0	0	
87	Chromium and chromium(III) compounds	0.26	0.042	0	0	0	170	
88	Chromium(VI) compounds	0	0.021	0	0	0	0	
242	Selenium and its compounds	0	0.1	0	0	0	0	
243	Dioxins	0.000034	0.000002	0	0	0	0.00027	
305	Lead compounds	0	0.006	0	0	0	0	
309	Nickel compounds	0.001	0.028	0	0	0	6.9	
321	Vanadium compounds	0.004	0.44	0	0	0	17	
374	Hydrogen fluoride and its water-soluble salts	0	0.95	0	0	0	0	
405	Boron compounds	0	0.54	0	0	0	0	
412	Manganese and its compounds	0	0.67	0	0	0	0	
453	Molybdenum and its compounds	0.001	1.7	0	0	0	3.5	
	Subtotal	0.266	4.53	0	0	0	197	
	Total		5	i		19	7	

The total does not include dioxins.

#### Substances Reported under PRTR (JFE PRECISION CORPORATION)

Substance	Cubatanaa		Volume F	Volume Transferred			
No.	Substance	Air	Water Area	Soil	On-premise Landfill	Sewer	Off-premise
87	Chromium and chromium(III) compounds	0	0	0	0	0	0.0015
186	Dichloromethane; methylene dichloride	0	0	0	0	0	0.003
308	Nickel	5	0	0	0	0	0.98
453	Molybdenum and its compounds	0	0	0	0	0	0.004
	Subtotal	5	0	0	0	0	0.989
Total		5			0.989		

#### Substances Reported under PRTR (JFE Bars & Shapes Corporation)

(Tonnes/year, for dioxins: g-TEQ/year)

Substance	Substance	Volume Released				Volume Transferred	
No.		Air	Water Area	Soil	On-premise Landfill	Sewer	Off-premise
87	Chromium and chromium(III) compounds	0	0	0	0	0	48
243	Dioxins	2.332	0	0	0	0	0
305	Lead compounds	0	0	0	0	0	259
412	Manganese and its compounds	0	0.01	0	0	0	1,649
	Subtotal	0	0.01	0	0	0	1,956
	Total	0.01			1,956		

The total does not include dioxins.

#### Substances Reported under PRTR (JFE Metal Products & Engineering Inc.)

(Tonnes/year)

Substance	No.  Substance  Substa	Volume Released				Volume Transferred	
	Substance	Air	Water Area	Soil	On-premise Landfill	Sewer	Off-premise
53	Ethylbenzene	9.5	0	0	0	0	0
80	Xylene	31.5	0	0	0	0	0
87	Chromium and chromium(III) compounds	0	0	0	0	0	0.66
132	Cobalt and its compounds	0	0	0	0	0	0.15
272	Copper salts (water-soluble, except complex salts)	0	0	0	0	0	0.25
296	1,2,4-trimethylbenzene	9.4	0	0	0	0	0
309	Nickel compounds	0	0	0	0	0	0.36
374	Hydrogen fluoride and its water-soluble salts	0	0	0	0	0	0.5
405	Boron compounds	0	0	0	0	0	4.8
412	Manganese and its compounds	0	0	0	0	0	0.22
	Subtotal	50	0	0	0	0	6.94
	Total		5	0		6.9	94

#### Substances Reported under PRTR (JFE KENZAI FENCE CO., LTD.)

(Tonnes/year)

Substance			Volume I	Volume Transferred			
No.			Water Area	Soil	On-premise Landfill	Sewer	Off-premise
1	Zinc compounds (water-soluble)	0	0	0	0	0	0.97
291	1,3,5-tris(2,3-epoxypropyl)-1,3,5-triazine-2,4,6(1H,3H,5H)-trione	0	0	0	0	0	0.63
	Subtotal	0	0	0	0	0	1.6
	Total		(	)		1.	.6

#### Substances Reported under PRTR (JFE Galvanizing & Coating Co., Ltd.)

Substance			Volume F	Released		Volume Transferred		
No.	Substance	Air	Water Area	Soil	On-premise Landfill	Sewer	Off-premise	
53	Ethylbenzene	2.1	0	0	0	0	4.8	
80	Xylene	4.14	0	0	0	0	26	
83	Cumene	0.003	0	0	0	0	0.017	
87	Chromium and chromium(III) compounds	0	0	0	0	0	0.57	
88	Chromium(VI) compounds	0	0.0037	0	0	0	1.6	
296	1,2,4-trimethylbenzene	0.5	0	0	0	0	2.3	
297	1,3,5-trimethylbenzene	0.4	0	0	0	0	1.3	
300	Toluene	0.2	0	0	0	0	31	
302	Naphthalene	0.1	0	0	0	0	0.2	
305	Lead compounds	0	0	0	0	0	0.06	
309	Nickel compounds	0.017	0	0	0	0	0.033	
354	Di-n-butyl phthalate	0.03	0	0	0	0	0.14	
411	Formaldehyde	0.03	0	0	0	0	0.15	
	Subtotal	7.41	0.0037	0	0	0	68	
	Total		7.4	42		6	8	

#### Substances Reported under PRTR (JFE Container Co., Ltd.)

(Tonnes/year)

Substance	Cubatanaa		Volume F	Volume Transferred			
No.	Substance	Air	Water Area	Soil	On-premise Landfill	Sewer	Off-premise
1	Zinc compounds (water-soluble)	0	0.014	0	0	0	0.292
53	Ethylbenzene	41	0	0	0	0	9
80	Xylene	82	0	0	0	0	20
296	1,2,4-trimethylbenzene	20.8	0	0	0	0	3.85
297	1,3,5-trimethylbenzene	4.1	0	0	0	0	0.74
300	Toluene	15.6	0	0	0	0	19
411	Formaldehyde	1.5	0	0	0	0	0.7
Subtotal		164	0.014	0	0	0	54
	Total		16	35		54	

#### Substances Reported under PRTR (JFE Welded Pipe Manufacturing Co., Ltd.)

(Tonnes/year)

Substance			Volume F	Volume Transferred			
No.	Substance		Water Area	Soil	On-premise Landfill	Sewer	Off-premise
262	Tetrachloroethylene	1.3	0	0	0	0	0
	Subtotal	1.3	0	0	0	0	0
	Total		1.	3		0	

#### Substances Reported under PRTR (JFE Steel Pipe Co., Ltd.)

(Tonnes/year)

Substance		Volume Released				Volume Transferred	
No.	Substance	Air	Water Area	Soil	On-premise Landfill	Sewer	Off-premise
80	Xylene	0.1	0	0	0	0	0.1
300	Toluene	0.6	0	0	0	0	0.6
448	Methylenebis(4,1-phenylene) diisocyanate	0	0	0	0	0	0.4
	Subtotal	0.7	0	0	0	0	1.1
	Total		0.	.7		1	.1

#### Substances Reported under PRTR (Galvatex Corporation)

(Tonnes/year)

Substance		Volume Released				Volume Transferred	
No.	Substance	Air	Water Area	Soil	On-premise Landfill	Sewer	Off-premise
1	Zinc compounds (water-soluble)	0.13	0.018	0	0	0	89
75	Cadmium and its compounds	0.0004	0.0001	0	0	0	0.025
305	Lead compounds	0.028	0.0001	0	0	0	0.4
	Subtotal		0.0182	0	0	0	89
	Total		0.1	77		8	9

#### Substances Reported under PRTR (JFE Pipe Fitting Mfg. Co., Ltd.)

Substance No.			Volume F	Volume Transferred			
	Substance	Air	Water Area	Soil	On-premise Landfill	Sewer	Off-premise
281	Trichloroethylene	8	0	0	0	0	0
	Subtotal	8	0	0	0	0	0
	Total		8	3		C	

#### Substances Reported under PRTR (JFE Techno-wire Corporation)

(Tonnes/year)

Substance No.	Substance		Volume F	Volume Transferred			
		Air	Water Area	Soil	On-premise Landfill	Sewer	Off-premise
304	Lead	0	0	0	0	0	0.15
Subtotal		0	0	0	0	0	0.15
Total			(	)		0.	15

#### Substances Reported under PRTR (GECOSS CORPORATION)

(Tonnes/year)

Substance			Volume f	Released	Volume Transferred				
	No.	Substance	Air	Water Area	Soil	On-premise Landfill	Sewer	Off-premise	
	80	Xylene	0.13	0	0	0	0	3	
	412	Manganese and its compounds	0.19	0	0	0	0	622	
		Subtotal	0.32	0	0	0	0	625	
	Total		0.32				62	625	

#### Substances Reported under PRTR (JFE Chemical Corp.)

(Tonnes/year)

Substance			Volume F	Released		Volume Tr	ansferred
No.	Substance	Air	Water Area	Soil	On-premise Landfill	Sewer	Off-premise
15	Acenaphthene	0.008	0	0	0	0	0
53	Ethylbenzene	0.497	0	0	0	0	0
80	Xylene	1.17	0	0	0	0	0
81	Quinoline	0.005	0	0	0	0	0
86	Cresol	0.116	0	0	0	0	0
190	Dicyclopentadiene	0.022	0	0	0	0	0
240	Styrene	0.521	0	0	0	0	0
296	1,2,4-trimethylbenzene	0.044	0	0	0	0	0
300	Toluene	1.56	0	0	0	0	0
302	Naphthalene	1.12	0	0	0	0	0
321	Vanadium compounds	0	0	0	0	0	1.12
340	Biphenyl	0.023	0	0	0	0	0
349	Phenol	0.141	0	0	0	0	0
400	Benzene	4.47	0	0	0	0	0.011
438	Methylnaphthalene	0.057	0	0	0	0	0
453	Molybdenum and its compounds	0	0	0	0	0	0.71
	Subtotal	9.75	0	0	0	0	1.84
	Total		9.	75		1.8	34

#### Substances Reported under PRTR (JFE MINERAL COMPANY, LTD.)

(Tonnes/year)

Substance			Volume F	Volume Transferred			
No.	Substance	Air	Water Area	Soil	On-premise Landfill	Sewer	Off-premise
80	Xylene	0.00001	0	0	0	0	0
300	Toluene	0.042	0	0	0	0	0
308	Nickel	0	0	0	0	0	33
309	Nickel compounds	0	0	0	0	0	0.17
438	Methylnaphthalene	0.0082	0	0	0	0	0
	Subtotal	0.0502	0	0	0	0	33
	Total		0.0	502		3	3

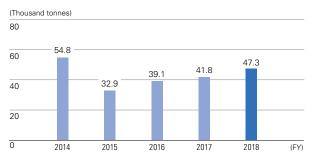
#### Substances Reported under PRTR (K-PLASHEET CORPORATION)

								, ,
Substance			Volume f	Volume Transferred				
No.	Substance	Air Water Area	Soil	On-premise Landfill	Sewer	Off-premise		
	30	n-alkylbenzenesulfonic acid and its salts	0	0.1	0	0	0	0
		Subtotal	0	0.1	0	0	0	0
		Total	0.1					)

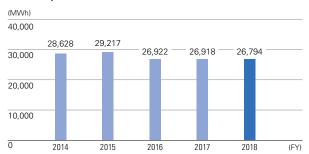
# JFE Engineering

# **Input Materials**

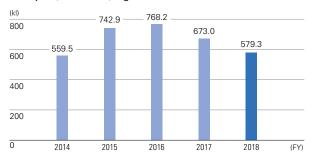
#### **Raw Materials**



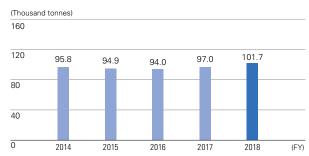
#### Electricity



#### Heavy Oil, Kerosene, Light Oil and Gasoline



#### Water



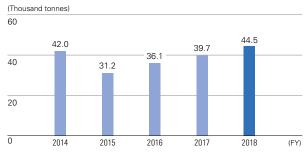
# Water Used by JFE Engineering Group Subsidiaries (FY2018)

(t)

Name of Company	CO <sub>2</sub> Emissions
Name of Company	CO2 LITTISSIONS
J&T Recycling Corporation	733,862
J Farm Corporation	24,028
Tohoku Dock Ironworks Corporation	58
Fujikako, Inc.	28
JFE Environmental Service Corporation	26
NORTHERN JAPAN MACHINERY Corporation	6
JFE Aqua Machine and Service Corporation	1
Total	758,009

# **Output Products**

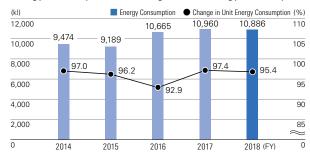
#### Products



# CO<sub>2</sub> Emissions and Energy Consumption

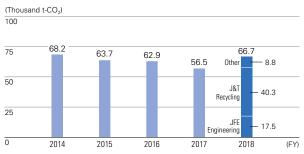
#### Status on Non-consolidated Basis

#### Energy Consumption and Change in Unit Energy Consumption



#### Status as a Group

#### JFE Engineering's CO2 Emissions from Energy Sources



Data cover  $CO_2$  emission from Energy Sources by JFE Engineering and 10 domestic subsidiaries

#### JFE Engineering Group's CO2 Emissions from Energy Sources (FY2018)

(t-CO<sub>2</sub>)

Name of Company	CO <sub>2</sub> Emissions
JFE Engineering Corporation	17,525
J&T Recycling Corporation	40,311
J Farm Corporation	2,499
Fujikako, Inc.	2,208
NORTHERN JAPAN MACHINERY Corporation	1,140
Tohoku Dock Ironworks Corporation	959
JFE Environmental Service Corporation	797
Asuka Soken Co., Ltd.	721
JFE Pipeline Engineering Corporation	320
JFE Technos Corporation	167
JFE Aqua Machine and Service Corporation	4
Total	66,650

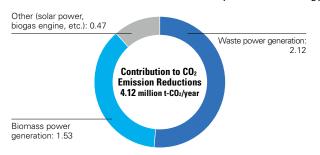
# Energy Consumption of JFE Engineering Group Subsidiaries (FY2018)

(GJ)

Name of Company	Energy Consumption
JFE Engineering Corporation	421,923
J&T Recycling Corporation	745,524
J Farm Corporation	46,055
Fujikako, Inc.	44,401
NORTHERN JAPAN MACHINERY Corporation	19,280
Tohoku Dock Ironworks Corporation	17,836
Asuka Soken Co., Ltd.	12,216
JFE Environmental Service Corporation	11,727
JFE Pipeline Engineering Corporation	4,920
JFE Technos Corporation	2,815
JFE Aqua Machine and Service Corporation	75
Total	1,326,772

# **Technologies to Reduce Environmental Load**

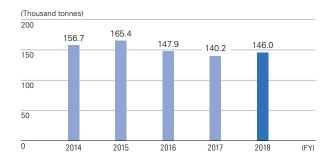
#### Contribution to CO<sub>2</sub> Emission Reductions by Renewable Energy Plants



# **Disposed Substances**

#### Release into Water Area

#### Wastewater



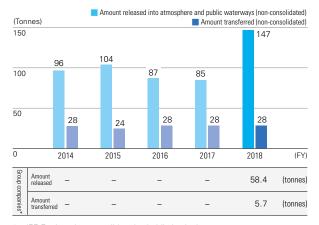
#### Chemical Oxygen Demand (COD) in Wastewater Released Publicly



Note: This report uses the maximum value of each year.

# **Management of Chemical Substances**

#### Release and Transfer of PRTR-Registered Substances



<sup>\*4</sup> JFE Engineering consolidated subsidiaries in Japan.

#### Substances Reported under PRTR (all Companies)

(Tonnes/year)

Substance		Volume Released				Volume Tr	ansferred
No.	Substance	Air	Water Area	Soil	On-premise Landfill	Sewer	Off-premise
53	Ethylbenzene	32	0	0	0	0	1.7
80	Xylene	59.4	0	0	0	0	3.1
87	Chromium and chromium(III) compounds	0	0	0	0	0	1.4
240	Styrene	1.1	0	0	0	0	0.1
296	1,2,4-trimethylbenzene	4.6	0	0	0	0	0.2
297	1,3,5-trimethylbenzene	0.6	0	0	0	0	0
300	Toluene	49.2	0	0	0	0	3.9
309	Nickel compounds	0	0	0	0	0	3.3
355	Bis (2-ethylhexyl) phthalate	0	0	0	0	0	0.1
412	Manganese and its compounds	0	0	0	0	0	13.3
448	Methylenebis(4,1-phenylene) diisocyanate	0	0	0	0	0	0.5
	Total		0	0	0	0	27.7
			14	6.9		27	.7
				174	1.6		

#### Substances Reported under PRTR (Yokohama Head Office (former Tsurumi Works))

(Tonnes/year)

Substance		Volume Released				Volume Transferred		
No.	Substance	Air	Water Area	Soil	On-premise Landfill	Sewer	Off-premise	
53	Ethylbenzene	0.01	0	0	0	0	0	
240	Styrene	1.1	0	0	0	0	0.13	
300	Toluene	20	0	0	0	0	2.4	
355	Bis (2-ethylhexyl) phthalate	0	0	0	0	0	0.13	
412	Manganese and its compounds	0	0	0	0	0	0.66	
448	Methylenebis(4,1-phenylene) diisocyanate	0	0	0	0	0	0.45	
	Total		0	0	0	0	3.8	
			21.1 3.8					
				24	.9			

#### Substances Reported under PRTR (Tsu Works)

	(tolinos) your							
Substance			Volume F	Released		Volume Transferred		
No.	Substance	Air	Water Area	Soil	On-premise Landfill	Sewer	Off-premise	
53	Ethylbenzene	32	0	0	0	0	1.7	
80	Xylene	59.4	0	0	0	0	3.1	
87	Chromium and chromium(III) compounds	0	0	0	0	0	1.4	
296	1,2,4-trimethylbenzene	4.6	0	0	0	0	0.24	
297	1,3,5-trimethylbenzene	0.63	0	0	0	0	0.033	
300	Toluene	29.2	0	0	0	0	1.5	
309	Nickel compounds	0	0	0	0	0	3.3	
412	Manganese and its compounds	0	0	0	0	0	12.6	
	Total		0	0	0	0	23.9	
			12	5.8		23	23.9	
			149.7					

#### • All Substances Reported under PRTR by Group Companies

#### Substances Reported under PRTR (J&T Recycling Corporation)

(Tonnes/year, for dioxins: g-TEQ/year)

Substance	Coloren	Volume Released				Volume Transferred		
No.	Substance	Air	Water Area	Soil	On-premise Landfill	Sewer	Off-premise	
243	Dioxins	0.00115	0	0	0	0	3.7	
	Subtotal	0	0	0	0	0	0	
Total			C	)		(	)	

The total does not include dioxins.

#### Substances Reported under PRTR (Fujikako, Inc.)

(Tonnes/year)

Substance	Substance		Volume F		Volume Transferred			
No.		Air	Water Area	Soil	On-premise Landfill	Sewer	Off-premise	
240	Styrene	19.1	0	0	0	0	0.75	
265	Tetrahydromethylphthalic anhydride	0	0	0	0	0	0.034	
415	Methacrylic acid	0.23	0	0	0	0	0.0048	
Subtotal		19.3	0	0	0	0	0.8	
Total		19.3				0.8		

#### Substances Reported under PRTR (Tohoku Dock Ironworks Corporation)

(Tonnes/year)

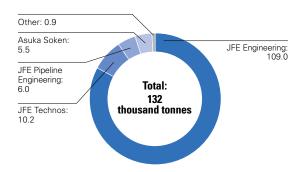
Substance			Volume F	Released		Volume Transferred		
No.	Substance	Air	Water Area	Soil	On-premise Landfill	Sewer	Off-premise	
53	Ethylbenzene	8.9	0	0	0	0	1.6	
80	Xylene	14.5	0	0	0	0	2.6	
87	Chromium and chromium(III) compounds	0.0021	0	0	0	0	0.051	
300	Toluene	3.4	0	0	0	0	0.6	
309	Nickel compounds	0.00048	0	0	0	0	0.0043	
412	Manganese and its compounds	0.0061	0	0	0	0	0.046	
	Subtotal		0	0	0	0	4.9	
	Total		26.8			4.9		

#### Substances Reported under PRTR (NORTHERN JAPAN MACHINERY Corporation)

Substance	Substance		Volume F	Volume Transferred					
No.		Air	Water Area	Soil	On-premise Landfill	Sewer	Off-premise		
53	Ethylbenzene	5.3	0	0	0	0	0		
80	Xylene	5.9	0	0	0	0	0		
300	Toluene	1.1	0	0	0	0	0		
	Subtotal		0	0	0	0	0		
	Total		12.3				0		

# **Waste Disposal in Each Section and Works**

#### JFE Engineering Group Waste Disposal



#### Offices

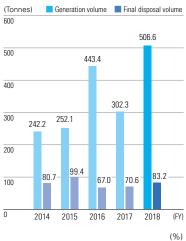
#### Yokohama Head Office





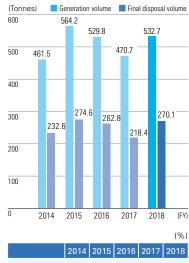
#### Plants

#### Tsurumi Works



					(%)
	2014	2015	2016	2017	2018
Recycling rate (targets)	58.0	58.0	58.0	55.0	58.0
Recycling rate (results)	57.5	49.8	78.9	61.0	68.7

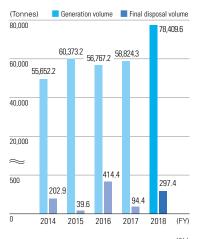
#### Tsu Works



	2014	2015	2016	2017	2018
Recycling rate (targets)	30.0	31.0	31.0	31.0	31.0
Recycling rate (results)	33.9	34.0	32.5	37.0	32.1

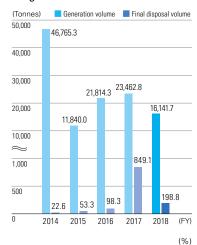
#### Construction Sites

#### Rubble



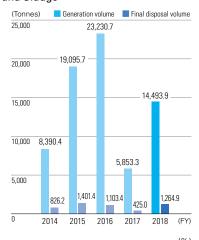
					(%)
	2014	2015	2016	2017	2018
Recycling rate (targets)	99.5	99.5	99.5	99.5	99.5
Recycling rate (results)	99.6	99.9	99.3	99.8	99.6

#### Sludge



	2014	2015	2016	2017	2018
Recycling rate (targets)	95.0	95.0	95.0	95.0	95.0
Recycling rate (results)	99.95	99.5	99.5	96.3	98.8

# Industrial Wastes, Excluding Rubble and Sludge

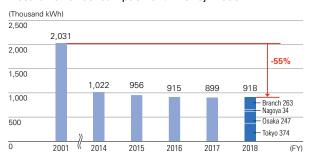


					( 70 )
	2014	2015	2016	2017	2018
Recycling rate (targets)	85.0	85.0	85.0	85.0	85.0
Recycling rate (results)	93.3	91.7	95.0	92.2	91.0

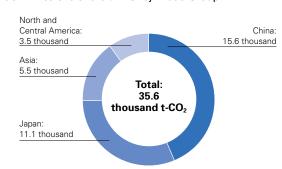
# JFE Shoji Trade

# Electricity Consumption and CO<sub>2</sub> Emissions

#### Electric Power Consumption of JFE Shoji Trade



#### CO<sub>2</sub> Emissions of the JFE Shoji Trade Group

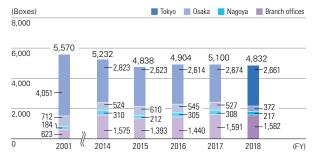


The graph shows  $CO_2$  emissions from electric power consumption by JFE Shoji Trade and 33 domestic and overseas consolidated subsidiaries (steel-processing companies).

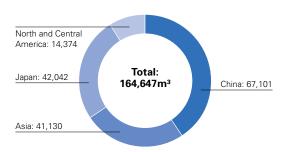
CO<sub>2</sub> Emission Factor for Purchased Energy Japan: unadjusted emission factors of each electric power company Overseas: based on each country's GHG protocol

# Input Materials

#### Paper Used (Copier Papers)



#### Water Use of the JFE Shoji Trade Group (m³)



The graph shows water used by JFE Shoji Trade and 33 domestic and overseas steel processing companies.

# Independent Assurance Statement



#### Independent Assurance Statement

September 25, 2019

Mr. Koji Kakigi

Representative Director, President and CEO of JFE Holdings, Inc.

#### 1. Purpose

We, Sustainability Accounting Co., Ltd., have been engaged by JFE Holdings, Inc., ("the Company") to provide limited assurance on the Company's environmental performance indicators during the fiscal year 2018 reported in JFE Group CSR REPORT 2019, which indicate 52.1 million tons of CO2 for Scope1, 7.5 million tons of CO2 for Scope2 and 16.7 million tons of CO2 for Scope3, and 240 million tons of industrial water accepted by the Company (collectively, "the environmental performance indicators"). The purpose of this process is to express our conclusion on whether the environmental performance indicators were calculated in accordance with the Company's standards. The Company's management is responsible for calculating the environmental performance indicators. Our responsibility is to independently carry out a limited assurance engagement and to express our assurance conclusion.

#### 2. Procedures Performed

We conducted our assurance engagement in accordance with International Standard on Assurance Engagement 3000 (ISAE 3000) and International Standard on Assurance Engagement 3410 (ISAE 3410). The key procedures we carried out included:

- Interviewing the Company's responsible personnel to understand the Company's standards and reviewing the Company's standards
- Visiting to one of the Company's sites
- Performing cross-checks on a sample basis and performing a recalculation to determine whether the environmental performance indicators were calculated in accordance with the Company's standards

#### 3. Conclusion

Based on the procedures performed, nothing has come to our attention that causes us to believe that the environmental performance indicators have not been calculated in all material respects in accordance with the Company's standards.

We have no conflict of interest relationships with the Company.

Takashi Fukushima Representative Director

Sustainability Accounting Co., Ltd.

# Comparison with Environmental Reporting Guidelines 2018 (Ministry of the Environment, Japan)

Chapter 1: Basic Information of Environmental Reporting										
		Descriptions in the (	CSR Report			Environmental				
Items	Pages	Contents	JFE Steel	JFE Engineering	JFE Shoji Trade	Data Book Pages				
1. Basic requirements for environmental reporting										
(1) Boundary	1	Editorial Policy	0	0	0	1				
(2) Reporting period	1	Editorial Policy	0	0	0	1				
(3) Reporting standards and guidelines	1	Editorial Policy	0	0	0	_				
(3) Reporting Standards and guidelines	Web	GRI Standard Index	0	0	0	-				
(4) Over invest the environmental report	1	Editorial Policy	0	0	0	_				
(4) Overview of the environmental report	Back cover		0	0	0	-				
2. Trends in key performance indicators										
(1) Trends in major performance indicators	15–18	Material CSR Issues of the JFE Group	0	0	0	_				

		Descriptions in the CSR Report						
ltems	Pages	Contents	JFE Steel	JFE Engineering	JFE Shoji Trade	Data Book Pages		
1. Top Management Commitments								
(1) Top management commitments to the JFE Group's response to material environmental issues	3–4	Message from the CEO	0	0	0	_		
2. Governance								
(1) JFE Group governance structure	19–21	CSR Management	0	0	0	-		
(2) Manager responsible for material environmental issues	33–34	Environmental Management	0	0	0	-		
(3) Roles of the board of directors and board of executive officers in the management of material environmental issues	33	Environmental Management	0	0	0	_		
3. Stakeholder Engagement								
(1) Corporate policies to stakeholders	33	Environmental Management	0	0	0	_		
	7–10	JFE Group Value Chain	0	0	0	_		
Overview of stakeholder engagement activities conducted in the reporting period	57	Environmental Communication	0	0	0	_		
activities contiducted in the reporting period	75	Stakeholder Engagement	0	0	0	-		
4. Risk Management								
(1) Environment-related risk identification,	21	CSR Management	0	0	0	_		
assessment, and management processes	27–32	Special Feature: JFE's Initiatives on Climate Change	0	0	0	_		
(2) Positioning of the above processes in the JFE Group's overall risk management	21	CSR Management	0	0	0	_		
5. Business Model								
(1) IFF Crown by singer model	5–6	Businesses to Ensure Sustainable Societies	0	0	0	_		
(1) JFE Group business model	7–10	JFE Group Value Chain	0	0	0	_		
6. Value Chain Management								
(1) Value chain overview	7–10	JFE Group Value Chain	0	0	0	_		
(2) Green procurement policy, objectives,	35	Environmental Management	0	0	0	_		
and results	62	Suppliers	0	0		_		
	45–47	Climate Change Mitigation	0	0	0	_		
(3) Status of eco-friendly products and	50	Protect global atmosphere and water		0		_		
services	52	Initiatives to Preserve Biodiversity	0			_		
	54–56	Resource Recycling	0	0	0	5–6		
7. Long-term Vision	1	, moderne mody aming		<u> </u>		1		
3 3 3	3–4	Message from the CEO	0	0	0	_		
(1) Long-term vision	25–32	Special Feature: JFE's Initiatives on Climate Change	0	0	0	_		
(ii) Long term florer	41	Climate Change Mitigation	0			_		
	3–4	Message from the CEO	0	0	0	1_		
(2) Time period covered by the long-term	25–26, 28	Special Feature: JFE's Initiatives on Climate Change	0	0	0	_		
vision	41	Climate Change Mitigation	0			_		
(3) Reasons why that time period was	28	Special Feature: JFE's Initiatives on Climate Change		0	0	-		
selected	41	Climate Change Mitigation	0	<del>                                     </del>		_		
8. Strategy	1 **	Ssto Ondrigo Witigation						
o. On alogy	3–4	Message from the CEO	0	ΙΟ	0	Ι_		
(4) IFF Constructions	5–6	Businesses to Ensure Sustainable Societies		0	0	_		
(1) JFE Group business strategy for contributing to the achievement of a	13–18	Material CSR Issues of the JFE Group	0	0	0	-		
sustainable society	25–32	Special Feature: JFE's Initiatives on Climate Change	0	0		_		
•	41	Climate Change Mitigation	0	<del>                                     </del>		<del> </del>		
9. Methodology for Identifying Material E		, ,						
, , , , , , , , , , , , , , , , ,	13–14	Material CSR Issues of the JFE Group	0	0	0	T_		
Procedure by which the JFE Group identified its material environmental issues	28	Special Feature: JFE's Initiatives on Climate Change	0	_	$\vdash$	_		
	15–18	Material CSR Issues of the JFE Group	0	0	0	_		
(2) List of identified material environmental issues	29	Special Feature: JFE's Initiatives on Climate Change			$\vdash$	_		
			0	0		_		
Reasons that the identified environmental issues were judged	13–14	Material CSR Issues of the JFE Group	0	0	0			
material	27–32 7–10	Special Feature: JFE's Initiatives on Climate Change  JFE Group Value Chain	0	0	0	_		
			( )	1 ( )	. ()	1 -		
(4) Boundaries of the material	13–14	Material CSR Issues of the JFE Group	0	0	Ö	_		

10. JFE Group Material Environmental Iss	ues					
	2	JFE Group's CSR	0	0	0	_
	7–10	JFE Group Value Chain	0	0	0	-
(1) Policies and/or action plans	15–18	Material CSR Issues of the JFE Group	0	0	0	_
	25–26, 30–32	Special Feature: JFE's Initiatives on Climate Change	0	0		_
(2) Targets and results of policies/action	15–18	Material CSR Issues of the JFE Group	0	0	0	_
plans based on performance indicators	23	CSR Management	0	0	0	_
(3) Methodologies used for calculating each performance indicator	13–14	Material CSR Issues of the JFE Group	0	0	0	-
(4) Aggregation scope of data for each	1	Editorial Policy	0	0	0	_
performance indicator	13–18	Material CSR Issues of the JFE Group	0	0	0	_
(5) Financial impact of risks and opportunities, and calculation methodologies if the financial impact is significant	35–36	Environmental Management	0	0	0	3
(6) Assurance report by an independent third party	78	Independent Assurance Statement	0	0	0	30

Reference: Major Environmental Issues and Their Performance Indicators  Descriptions in the CSR Report  Environment						
Items	ICC ICC					Environmenta Data Book
itanis	Pages	Contents	JFE Steel	Engineering	Shoji Trade	Pages
1. Climate Change			_		,	
Greenhouse Gas Emissions						
	37–38	Material Flow		0		7–8
(1) Scope 1 emissions	39–40, 44	Climate Change Mitigation	0	0		4, 10–11, 23
(2) Scope 2 emissions	37–38	Material Flow	0	0		7–8
	39–40, 44	Climate Change Mitigation	0	0	0	4,10–11, 23, 29
(3) Scope 3 emissions	37–38	Material Flow	0	_	_	7–8
	39	Climate Change Mitigation	0	0	0	4
Emission Intensity						
(1) Greenhouse gas emission intensity	40, 45	Climate Change Mitigation	0			11
Energy Usage			'			
(1) Breakdown of energy usage and overall energy usage	37–38	Material Flow	0			7–8
	40, 44	Climate Change Mitigation	0	Environmental Data Book	0	11, 23, 29
(2) Renewable energy usage as a percentage of overall energy usage	_					_
2. Water Resources			'			
	37–38	Material Flow	0	0		7–8
(1) Water resource inputs	53	Resource Recycling	0	0	Environmental	9, 22, 29
	ادر	nesource necycling	"		Data Book	
(2) Water intensity	-					_
(3) Water discharge	37–38	Material Flow	0	0		7–8
	_		Environmental Data Book	Environmental Data Book		13, 24
(4) Status of water stress	53	Resource Recycling	Data Book	Data Book		
3. Biodiversity	00	nesource necycling				
(1) Impact of business activities on biodiversity	51	Initiatives to Preserve Biodiversity	Το	0	0	I_
(2) Status and extent of the dependency of the		,		0	0	_
JFE Group's business activities on biodiversity	51	Initiatives to Preserve Biodiversity	0			_
(3) Business activities that contribute to biodiversity conservation	51–52	Initiatives to Preserve Biodiversity	0	0		_
(4) Status of cooperation with external stakeholders	52	Initiatives to Preserve Biodiversity	0	0	0	_
4. Resource Circulation						
Resource Inputs						
(1) Volume of nonrenewable resource inputs (2) Volume of renewable resource inputs	37–38	Material Flow	0			7–8
	_		Environmental Data Book	Environmental Data Book		9, 22
	37–38	Material Flow	0			7–8
	_				Environmental Data Book	29
(3) Volume of recycled materials used	37–38	Material Flow	0			7–8
(4) Rate of recycled and reused resources	37–38	Material Flow	0	0		7–8
(= volume of recycled materials used/ volume of resource inputs)	54	Resource Recycling	0	0		9–10, 27–28
Resource Waste						
(1) Total production of waste	37–38	Material Flow	0			7–8
	54	Resource Recycling		0		13, 27–28
(2) Total final disposal volume of waste	37–38	Material Flow	0	0		7–8
	54	Resource Recycling	0	0		13, 27–28
5. Chemical Substances				1	ı	ı
(1) Volume of chemical substances in storage	-					-
(2) Volume of chemical substance emissions	37–38	Material Flow	0			7–8
	49	Protect the global atmosphere and water	0	0		14–21, 24–26
(3) Volume of chemical substances transferred	37–38	Material Flow	0			7–8
	49	Protect the global atmosphere and water	0	0		14–21, 24–26
(4) Volume of chemical substances handled (volume used)	-					_



JFE Holdings, Inc.

2-2-3 Uchisaiwaicho, Chiyoda-ku, Tokyo 100-0011, Japan www.jfe-holdings.co.jp/en

Inquiries:

Corporate Planning Department JFE Holdings, Inc. Phone: +81-3-3597-4321 Email: kankyo@jfe-holdings.co.jp